**Green Energy and Technology** 

## Michael Nosonovsky Bharat Bhushan Editors

# Green Tribology

Biomimetics, Energy Conservation and Sustainability



Green Energy and Technology

For further volumes: http://www.springer.com/series/8059 Michael Nosonovsky  $\cdot$  Bharat Bhushan Editors

## Green Tribology

Biomimetics, Energy Conservation and Sustainability



Prof. Michael Nosonovsky Department of Mechanical Engineering University of Wisconsin–Milwaukee North Cramer Street 3200 Milwaukee WI 53211-0413 USA e-mail: nosonovs@uwm.edu Prof. Bharat Bhushan
Nanoprobe Laboratory for Bio- and Nanotechnology and Biomimetics (NLB<sup>2</sup>)
Ohio State University
201 West 19th Avenue
Columbus
OH 43210-1142
USA
e-mail: bhushan.2@osu.edu

ISSN 1865-3529 ISBN 978-3-642-23680-8 DOI 10.1007/978-3-642-23681-5 Springer Heidelberg Dordrecht London New York e-ISSN 1865-3537 e-ISBN 978-3-642-23681-5

Library of Congress Control Number: 2011944126

#### © Springer-Verlag Berlin Heidelberg 2012

This work is subject to copyright. All rights are reserved, whether the whole or part of the material is concerned, specifically the rights of translation, reprinting, reuse of illustrations, recitation, broadcasting, reproduction on microfilm or in any other way, and storage in data banks. Duplication of this publication or parts thereof is permitted only under the provisions of the German Copyright Law of September 9, 1965, in its current version, and permission for use must always be obtained from Springer. Violations are liable to prosecution under the German Copyright Law.

The use of general descriptive names, registered names, trademarks, etc. in this publication does not imply, even in the absence of a specific statement, that such names are exempt from the relevant protective laws and regulations and therefore free for general use.

Printed on acid-free paper

Springer is part of Springer Science+Business Media (www.springer.com)

#### Preface

Tribology (from the Greek word  $\tau \rho(\beta \omega)$  "tribo" meaning "to rub") is the interdisciplinary area of science and technology that involves the study of the interaction of solid surfaces in relative motion. Typical tribological studies cover friction, wear, lubrication, and adhesion. These studies involve the efforts of mechanical engineers, material scientists, chemists, and physicists. The word "tribology" was coined in the 1960s when it was realized that it may be beneficial for engineers and scientists studying friction, lubrication, and wear to collaborate in the framework of the new interdisciplinary area. Since then, many new areas of tribological studies have been suggested, which are at the interface of various scientific disciplines. These areas include nanotribology, biotribology, the tribology of magnetic storage devices, and micro/nanoelectromechanical systems. The research in these areas is driven mostly by the advent of new technologies and new experimental techniques for surfaces characterization.

Green tribology is a new, separate research area that is emerging, and it is defined as the science and technology of the tribological aspects of ecological balance and of environmental and biological impacts. There are a number of tribological problems that can be put under the umbrella of green tribology, and they are of mutual benefit to one another. These problems include tribological technology that mimics living nature (biomimetic surfaces) and thus is expected to be environment-friendly, the control of friction and wear that is of importance for energy conservation and conversion, environmental aspects of lubrication and surface modification techniques, and tribological aspects of green applications such as wind-power turbines, tidal turbines, or solar panels.

Since the 2000s, there have been several publications dealing with the economic and social implications of the ecological aspects of tribology. Most of these papers were prepared by economists and people involved in the strategic planning of research. The first scientific volume completely devoted to green tribology, which emphasized scientific rather than societal and economic aspects, appeared in 2010, and it was the theme issue of the Philosophical Transactions of the Royal Society, Series A (Volume 368, Number 1929) edited by M. Nosonovsky and B. Bhushan. In that volume, three areas of green tribology were identified: biomimetic tribology, eco-friendly lubrication and materials, and tribological aspects of sustainable energy applications. The assumption was that combining these three areas, rather than focusing on narrow issues such as biodegradable lubrication, would mutually enhance them and establish new connections. Several workshops, conference sections, and symposia took place after that, which confirmed this inclusive approach, as well as the interest in green tribology in general.

The present publication in Springer to a certain degree extends that work: whereas some authors who participated in that volume also submitted their new results into the present volume, new authors participated as well. Prominent experts in various areas were invited that fit the definition of Green Tribology. The international group of authors include tribologists from the U.S., the U.K., Austria, Australia, Canada, India, South Africa, China, Israel, and Malaysia. Some of the authors are from academic institutions, while others are practical engineers from the industry. At University of Wisconsin–Milwaukee (UWM) a big group of tribologists has worked since 2009 on various aspects related to green tribology, and the results of their efforts are presented in the current volume. The biomimetic surfaces, including those using the Lotus, rose petal, gecko, and shark skin effects as well as tribology of human skin and hair were studied actively at the Ohio State University (OSU) in the past decade.

After a review of the current state of green tribology and its history, the main content of this book is divided into three parts. First, biomimetics in tribology is discussed, including biomimetic surfaces, materials, and methods. Biomimetic approaches follow the ways found in living nature and thus are expected to be ecofriendly. This includes non-adhesive surfaces mimicking flower (e.g., Lotus and rose) leaves, wetting transitions on these surfaces, biomimetic adhesion control for antifouling, polymeric and metal-based composite materials, and surfaces capable of friction-induced self-organization (self-lubrication, self-cleaning, and selfhealing) as well as biomimetics in nanotribology. Second, green and sustainable materials and lubricants are reviewed. This involves water, ice, and natural oilbased lubrication, eco-friendly products for tribological applications involving natural fiber reinforced composites, fly ash, cements, and lubricant additives. The third part includes tribology of eco-friendly applications, such as wind turbines, biorefinaries, and marine wave energy collectors. Some of the chapters emphasize the review of the current state of the area, while others stress the research conducted by the investigators.

We would like to thank our colleagues, the authors, who responded to our invitations and contributed to this edited book. In addition, we would like to acknowledge help in preparation of the manuscripts of Ms. Caterina Runyon-Spears (OSU) and Mr. Mehdi Mortazavi (UWM).

July, 2011

Michael Nosonovsky Bharat Bhushan

#### Contents

#### Part I Introduction

| 1   | Green Tribology, its History, Challenges, and Perspectives<br>Michael Nosonovsky and Bharat Bhushan  | 3   |
|-----|--|-----|
| Par | t II Biomimetics Surfaces, Materials and Methods   |     |
| 2   | Lotus Versus Rose: Biomimetic Surface Effects  | 25  |
| 3   | Self-Organization at the Frictional Interface  | 41  |
| 4   | Advanced Nanostructured Surfaces for the Controlof Biofouling: Cell Adhesions to Three-DimensionalNanostructuresChang-Hwan Choi and Chang-Jin Kim                  | 79  |
| 5   | Green Nanotribology and Sustainable Nanotribology<br>in the Frame of the Global Challenges for Humankind<br>I. C. Gebeshuber                                       | 105 |
| 6   | <b>Towards Understanding Wetting Transitions on Biomimetic</b><br><b>Surfaces: Scaling Arguments and Physical Mechanisms</b><br>Edward Bormashenko and Gene Whyman | 127 |
| 7   | Wear-Resistant and Oleophobic Biomimetic<br>Composite Materials<br>Vahid Hejazi and Michael Nosonovsky   | 149 |

| Contents |
|----------|
|----------|

| 8   | Polymer Adhesion and Biomimetic Surfaces<br>for Green Tribology   | 173 |
|-----|---|-----|
|     | Mehdi Mortazavi and Michael Nosonovsky  |     |
| Par | t III Green and Sustainable Lubricants and Materials  |     |
| 9   | A Biomimetic Approach to Ice Friction   | 223 |
| 10  | Green Lubricants: Role of Additive Size   | 265 |
| 11  | Natural Oil-Based Lubricants  | 287 |
| 12  | Studies on the Tribological Behavior of Natural Fiber<br>Reinforced Polymer Composite<br>Pradeep L. Menezes, Pradeep K. Rohatgi and Michael R. Lovell | 329 |
| 13  | Water Lubricated Bearings.R. Pai and D. J. Hargreaves   | 347 |
| 14  | Green Tribological Behavior of Waxes, Adhesives<br>and Lubricants<br>W. Li, X. H. Kong, M. Ruan, F. M. Ma, X. H. Zuo and Y. Chen                      | 393 |
| 15  | Tribo-Chemical Activation of Green Eco-Cements<br>Konstantin Sobolev  | 413 |
| 16  | Tribological Properties of Fly Ash-Based Green         Friction Products         Pradeep K. Rohatgi, Pradeep L. Menezes and Michael R. Lovell         | 429 |
| 17  | Self-Lubricating Behavior of Graphite Reinforced<br>Metal Matrix Composites<br>Pradeep L. Menezes, Pradeep K. Rohatgi and Michael R. Lovell           | 445 |
| Par | t IV Applications   |     |

| 18 Wind Turbin |                  |   | 483 |
|----------------|------------------|---|-----|
|                | Elon J. Terrell, | William M. Needelman and Jonathan P. Kyle |     |

| Contents |
|----------|
|----------|

| 19  | <b>Ecological Aspects of Water Desalination Improving</b><br><b>Surface Properties of Reverse Osmosis Membranes</b><br>Tyler G. Hurd, Saman Beyhaghi and Michael Nosonovsky | 531 |
|-----|---|-----|
| 20  | <b>Biorefining: A Green Tribological Perspective</b> P. L. de Vaal, L. F. Barker, E. du Plessis and D. Crous  | 565 |
| 21  | Tribological and Mechanical Design Considerations<br>for Wave Energy Collecting Devices<br>Andrew Fronek, Michael Nosonovsky, Ben Barger and Ilya Avdeev                    | 607 |
| Edi | tor's Biography   | 621 |
| Ind | ex  | 625 |

#### Contributors

**Dr. Ilya V. Avdeev** University of Wisconsin–Milwaukee, Milwaukee, WI 53211-0413, USA, e-mail: avdeev@uwm.edu

**Benjamin David Barger** Department of Mechanical Engineering, University of Wisconsin–Milwaukee, North Cramer Street 3200, Milwaukee, WI 53211-0413, USA, e-mail: bdbarger@uwm.edu

**L. F. Barker** Eskom Generation Business Engineering, Johannesburg, South Africa, e-mail: Leslie.barker@eskom.co.za

Saman Beyhaghi Department of Mechanical Engineering, University of Wisconsin–Milwaukee, North Cramer Street 3200, Milwaukee, WI 53211-0413, USA, e-mail: beyhagh2@uwm.edu

**Prof. Bharat Bhushan** Nanoprobe Laboratory for Bio- and Nano-technology and Biomimetics (NLB<sup>2</sup>), Ohio State University, 201 West 19th Avenue, Columbus, OH 43210-1142, USA, e-mail: bhushan.2@osu.edu

**Prof. Edward Bormashenko** Laboratory of Polymers, Ariel University Center of Samaria, P.O.B. 3, Ariel 40700, Israel, e-mail: edward@ariel.ac.il

**Mr. Sathwik Chathra** Department of Mechanical Engineering, Indian Institute of Science, Bangalore 560 012, India, e-mail: sathwikchathra@gmail.com

**Y. Chen** Hubei Key Laboratory of Environmental Pollution Control, Resources Reuse, School of Chemical and Materials Engineering, Huangshi Institute of Technology, Huangshi 435003, People's Republic of China, e-mail: ychen21@163.com

**Chang-Hwan Choi Ph.D.** Department of Mechanical Engineering, Castle Point on Hudson, Stevens Institute of Technology, Hoboken, NJ 07030, USA, e-mail: Chang-Hwan.Choi@stevens.edu

**Duncan Crous** Department of Chemical Engineering, University of Pretoria, Pretoria, South Africa, e-mail: i\_dc\_i@yahoo.com

**P. L. de Vaal** Department of Chemical Engineering University of Pretoria, Pretoria, South Africa, e-mail: pdv@up.ac.za

**E. du Plessis** Producut Lubrication Technologies (Pty) Ltd., P.O. Box 2309, Silverton 0127, South Africa, e-mail: producut@icon.co.za

Andrew Fronek Department of Mechanical Engineering, University of Wisconsin–Milwaukee, North Cramer Street 3200, Milwaukee, WI 53211-0413, USA, e-mail: ajfronek@gmail.com

**Prof. Dr. Ille C. Gebeshuber** Institute of Microengineering and Nanoelectronics (IMEN), Universiti Kebangsaan Malaysia, 43600 UKM, Bangi, Selangor, Malaysia, e-mail: ille.gebeshuber@mac.com; ille.gebeshuber@ukm.my

**Douglas John Hargreaves** School of Engineering Systems, Queensland University of Technology, P.O. Box 2434, Brisbane 4001, Australia, e-mail: d.hargreaves@qut.edu.au

Vahid Hejazi Department of Mechanical Engineering University of Wisconsin– Milwaukee, North Cramer Street 3200, Milwaukee, WI 53211-0413, USA, e-mail: vhejazi@uwm.edu

**C. Fred Higgs III** Department of Mechanical Engineering, Carnegie Mellon University, 5000 Forbes Avenue, Pittsburgh, PA 15213-3890, Australia, e-mail: higgs@andrew.cmu.edu

**Tyler Gregory Hurd** Department of Mechanical Engineering, University of Wisconsin–Milwaukee, North Cramer Street 3200, Milwaukee, WI 53211-0413, USA, e-mail: tghurd@uwm.edu

**N. H. Jayadas** Department of Mechanical Engineering, Cochin University of Science and Technology, Ernakulam 682 022, India, e-mail: jayadasnh@cusat.ac.in

**Dr. Aslam Kabir** Research Associate DOE - NETL, Pittsburgh, PA 15236, USA, e-mail: mohd.kabir@netl.doe.gov

Satish V. Kailas Ph.D. Department of Mechanical Engineering, Indian Institute of Science, Bangalore 560 012, India, e-mail: satish.kailas@gmail.com; satvk@mecheng.iisc.ernet.in

Anne Kietzig Ph.D. Department of Chemical Engineering, McGill University, 3610 University Street, Montreal, Quebec H3A 2B2, Canada, e-mail: anne.kietzig@mcgill.ca

**Prof. Chang-Jin Kim** Mechanical and Aerospace Engineering Department, University of California, 3610 University Street, Los Angeles, CA 90095, USA, e-mail: cjkim@seas.ucla.edu

**X. H. Kong** Hubei Key Laboratory of Environmental Pollution Control, Resources Reuse, School of Chemical and Materials Engineering, Huangshi Institute of Technology, Huangshi 435003, People's Republic of China, e-mail: xkong@ualberta.ca

**Jonathan P. Kyle** Mechanical Engineering Department, Columbia University, S.W. Mudd, Room 220B 500 West 120th St., New York, NY 10027, USA, e-mail: jpk2128@columbia.edu

**Dr. Wen Li** Hubei Key Laboratory of Environmental Pollution Control, Resources Reuse, School of Chemical and Materials Engineering, Huangshi Institute of Technology, Huangshi 435003, People's Republic of China, e-mail: wenl@ualberta.ca

**Prof. Michael Lovell** University of Wisconsin–Milwaukee, Milwaukee, WI 53201, USA, e-mail: mlovell@uwm.edu

**F. M. Ma** Hubei Key Laboratory of Environmental Pollution Control, Resources Reuse, School of Chemical and Materials Engineering, Huangshi Institute of Technology, Huangshi 435003, People's Republic of China, e-mail: fmma1@yahoo.cn

**Dr. Pradeep Lancy Menezes** Department of Materials, University of Wisconsin–Milwaukee, Milwaukee, WI 53211-0413, USA, e-mail: menezesp@uwm.edu

**Mehdi Mortazavi** Department of Mechanical Engineering University of Wisconsin–Milwaukee, North Cramer Street 3200, Milwaukee, WI 53211-0413, USA, e-mail: mortaza3@uwm.edu

Vahid Mortazavi Department of Mechanical Engineering, University of Wisconsin–Milwaukee, North Cramer Street 3200, Milwaukee, WI 53211-0413, USA, e-mail: mortaza2@uwm.edu

**William M. Needelman** Donaldson Company, Inc., 8 Hillside Court, Huntington, NY 11743, USA, e-mail: bill.needelman@donaldson.com

Michael Nosonovsky Ph.D. Department of Mechanical Engineering, University of Wisconsin–Milwaukee, North Cramer Street 3200, Milwaukee, WI 53211-0413, USA, e-mail: nosonovs@uwm.edu

**Prof. Raghuvir Pai** Department of Mechanical and Manufacturing Engineering, Manipal Institute of Technology, Manipal University, 5000 Forbes Avenue, Manipal 576104, India, e-mail: raghuvir.pai@manipal.edu

**Dr. Pradeep K. Rohatgi** Advanced Materials Manufacture, UWM Centers for Composites, University of Wisconsin–Milwaukee, P.O. Box 784, Milwaukee, WI 53201, USA, e-mail: prohatgi@uwm.edu

**M. Ruan** Hubei Key Laboratory of Environmental Pollution Control, Resources Reuse, School of Chemical and Materials Engineering, Huangshi Institute of Technology, Huangshi 435003, People's Republic of China, e-mail: rm@126.com

**Dr. Konstantin Sobolev** Department of Civil Engineering, University of Wisconsin–Milwaukee, EMS 939 3200 North Cramer Street, P.O. Box 784, Milwaukee, WI 53211, USA, e-mail: sobolev@uwm.edu

**Elon J. Terrell** Mechanical Engineering Department, Columbia University, S.W. Mudd, Room 220C 500 West 120th St., New York, NY 10027, USA, e-mail: eterrell@columbia.edu

**Dr. Gene Whyman** Laboratory of Polymers, Ariel University Center of Samaria, P.O.B. 3, Ariel 40700, Israel, e-mail: gevaiman@ariel.ac.il

**X. H. Zuo** Hubei Key Laboratory of Environmental Pollution Control, Resources Reuse, School of Chemical and Materials Engineering, Huangshi Institute of Technology, Huangshi 435003, People's Republic of China, e-mail: xhzuo@126.com

#### Chapter 5 Green Nanotribology and Sustainable Nanotribology in the Frame of the Global Challenges for Humankind

I. C. Gebeshuber

#### 5.1 Introduction

This chapter deals with green and sustainable nanotribology. It highlights the challenges, development and opportunities of these new, emerging fields of science and embeds them in the major frame of the most serious problems we currently face on our planet. Fifteen global challenges are annually identified by the Millennium Project, a major undertaking that was started in 1996 and that incorporates organizations of the United Nations, governments, corporations, non-governmental organizations, universities and individuals from more than 50 countries from around the world. Green Nanotribology is of specific relevance when addressing Global Challenge 13 (Energy) and Global Challenge 14 (Science and Technology). These two challenges are introduced in more detail, and the contributions of Green Nanotribology to specifically address issues that arise due to these two challenges are outlined. Subsequently, the concept of sustainable nanotribology is introduced by correlating nanotribological developments with principles of sustainability identified by the US American Biomimicry Guild. Conclusions and outlook as well as recommendations round up the chapter.

I. C. Gebeshuber (🖂)

Department of Microengineering and Nanoelectronics, Universiti Kebangsaan Malaysia, 43600 UKM Bangi, Selangor, Malaysia e-mail: gebeshuber@iap.tuwien.ac.at; ille.gebeshuber@mac.com

I. C. Gebeshuber AC<sup>2</sup>T Austrian Center of Competence for Tribology, Wiener Neustadt, Austria

I. C. Gebeshuber Institute of Applied Physics, Vienna University of Technology, 1040 Wien, Austria

#### 5.1.1 The "Most Serious Problems"

In 2005, Jared Diamond published his book 'Collapse: How societies choose to fail or succeed' [17]. In this work, Diamond identifies four major issues that lead to the collapse of societies. The first issue comprises destruction and loss of natural resources (e.g. destruction of natural habitats, aquacultures, biodiversity loss, erosion and soil damage), the second ceilings on natural resources (e.g. fossil fuels, water, photosynthesis ceiling), the third harmful things that we produce and move around (e.g. toxic man-made chemicals, alien species, ozone hole) and the fourth comprises population issues (e.g. population growth, impact of population on the environment). We need to go green if we want to sustain ourselves.

#### 5.1.2 The "15 Global Challenges"

The Millennium Project was initiated in 1996. Until now, it has comprised the work of 2500 futurists, scholars, decision makers and business planners from over 50 countries. The project has nodes in 30 countries. The Millennium Project publishes the annual State of the Future Report (SOF) [36]. The SOF identifies and deals in detail with the fifteen major global challenges for humanity (Fig. 5.1), and provides an action plan for the world.

The 15 global challenges identified by the Millennium Project are:

- 1. How can sustainable development be achieved for all while addressing global climate change?
- 2. How can everyone have sufficient clean water without conflict?
- 3. How can population growth and resources be brought into balance?
- 4. How can genuine democracy emerge from authoritarian regimes?
- 5. How can policymaking be made more sensitive to global long-term perspectives?
- 6. How can the global convergence of information and communications technologies work for everyone?
- 7. How can ethical market economies be encouraged to help reduce the gap between rich and poor?
- 8. How can the threat of new and reemerging diseases and immune microorganisms be reduced?
- 9. How can the capacity to decide be improved as the nature of work and institutions change?
- 10. How can shared values and new security strategies reduce ethnic conflicts, terrorism, and the use of weapons of mass destruction?
- 11. How can the changing status of women help improve the human condition?
- 12. How can transnational organized crime networks be stopped from becoming more powerful and sophisticated global enterprises?
- 13. How can growing energy demands be met safely and efficiently?

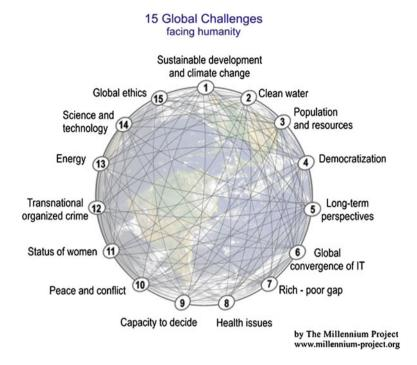


Fig. 5.1 15 Global challenges facing humanity as identified by the millennium project. Source: http://www.millennium-project.org/millennium/images/15-GC.jpg (last accessed 4 October 2011)

- 14. How can scientific and technological breakthroughs be accelerated to improve the human condition?
- 15. How can ethical considerations become more routinely incorporated into global decisions?

Green Nanotribology with all its beneficial consequences is of specific relevance for Global Challenge 13 (Energy) and Global Challenge 14 (Science and Technology).

#### 5.2 Green (Nano-)Tribology

Si-wei Zhang, past chairman of the Chinese Tribology Institution, coined the term 'Green Tribology' and launched it as an international concept in June 2009.

Green tribology is the science and technology of the tribological aspects of ecological balance and of environmental and biological impacts. Its main objectives are the saving of energy and materials and the enhancement of the environment and the quality of life (Peter Jost 2009, [2]).

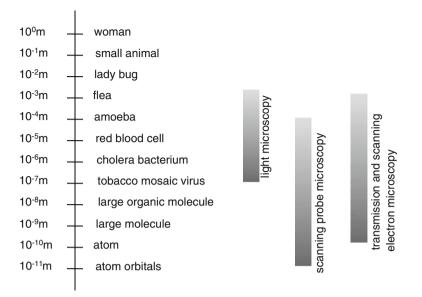


Fig. 5.2 From the macro- to the nanoscale. New types of microscopy allow for visualization and active interaction on very small scales, and therefore open up whole new domains for science and technology, e.g. nanotribology. © 2010 Springer [28]

We need green tribology because of the current pressures on energy, materials and food [58]. A focus on tribology might give breathing space while fuller solutions to environmental problems are being addressed [2]. Tribology must fall into line with the major politics of world environment and energy. Economic benefits derived from the application of tribology for the UK comprise £8–10 billion, out of which 60–70% would be energy related, all this largely from existing and applied research (innovation) [2].

Tribology covers all length scales. In this chapter, we concentrate on nanotribology (length scale some  $10^{-9}$  nm). New types of microscopy now allow access to the nanocosmos, not just to view, but to interact (Fig. 5.2). This opens up completely new opportunities.

Nanotribology deals with nanosurfaces, nanoagents and nanoprocesses. For green nanosurfaces, points such as nanostructured surfaces, hierarchical surfaces, material selection, coated materials and monomolecular lubricant layers need to be addressed. The importance of nanosurfaces regarding Green Nanotribology is in the medium range. Of very high importance for Green Nanotribology are nanoagents. Points to address here are physical and chemical properties, the effect on the environment and biology, and the changes of the properties during the triboprocess. Regarding green nanoprocesses, the importance of points to address is in the medium to low range. Points to address comprise energy efficiency, the share between process relevant energy, destructive energy and waste and reusable energy as well as the effectiveness of reusing process energy [21].

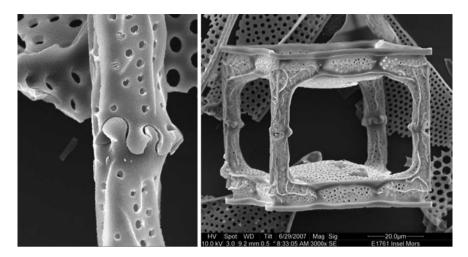
In going green, tribology can benefit from a look at biology. Recently, biology has changed from being a highly descriptive science to a science that can be understood by engineers and researchers coming from the hard sciences, in terms of concepts, ideas, languages and approaches [24, 26]. In former times, tribology as well as biology used to be very descriptive. Inter- and transdisciplinary connections between the two fields were nearly impossible because of limited causal knowledge and limited causal relationships in both fields. This has changed. Today, we have increased causal knowledge [29] in both fields and therefore a promising area of overlap between tribology and biology [25, 30]. Causal knowledge indicates the fact that we know the relevant natural laws and can therefore construct explanations and forecasts. In biology, this is very often the case in physiology: We get cold feet when the vessels contract, *because* according to the laws of physics (fluid mechanics) less blood flows through these vessels (Drack, 2011, personal communication).

Biomimetics, the field that deals with knowledge transfer from biology to engineering and the arts, is a booming science that attracts more and more researchers, papers and attention [5, 48, 83]. Otto Schmitt [69], the inventor of the Schmitt trigger coined this field in 1982. One of the interesting aspects of such an interdisciplinary science as biomimetics is the variety of the publication channels. The author of this chapter for example has long been working in the field of bioinspired nanotribology and has published in journals as diverse as the Polish Botanical Journal (touching on the tribology of photosynthetic microorganisms with rigid parts in relative motion on the nanoscale) [78], Nano Today, elaborating on the tribology of biological hinges and interlocking devices, natural switchable adhesives and self-repairing molecules [22], the Proceedings of the Institution of Mechanical Engineers Part J: Journal of Engineering Tribology (touching on hinges and interlocking devices in microorganisms, [23]) and Tribology [25], proposing new ways of scientific publishing and accessing human knowledge inspired by transdisciplinary approaches regarding nanotribology. Biological best practice systems regarding nanotribology are functional and-in many casesbeautiful (Fig. 5.3).

Turning nanotribology green implies more than just the usage of sustainable additives [21]. Tribology is a systems science; therefore also the environment and the development with time have to be accounted for.

Nanoagents in tribology are additives, products of the additives and byproducts that appear in the system after the technological application. Reaction products (which can be harmful) have to be either chemically inert after use or are fed back to the system for further usage (waste-to-wealth concept). Not-used nanoagents need to be either inert or fed back to the reaction. Potentially harmful byproducts that have nothing to do with the initial nanoagent need to be either neutralized or re-used. Biomimetic tribological nanotechnology might help to turn nanotribology green, but it cannot be stated often enough that biomimetics does not automatically yield sustainable or even just green products [29].

Green control of friction, wear and lubrication on the nanoscale can be achieved by taking into consideration environmental aspects of nanoscale lubrication layers, environmental aspects of nanotechnological surface modification techniques and



**Fig. 5.3** This fossil diatom *Solium exsculptum* lived 45 millions of years ago on the island of Mors in Denmark. Scanning electron microscopy reveals unbroken diatom shells, with elaborate linking structures, and various micromechanical, incl. tribological, optimizations. © F. Hinz, Alfred Wegener Institute Bremerhaven, Germany. Image reproduced with permission

nanotribological aspects of green applications such as artificial photosynthesis. Questions that need to be addressed in turning nanotribology green are for example [21]:

- Do the processes get greener with the envisaged nanotribology (e.g. better coatings, less wear, less stiction)?
- Do the processes turn worse because of chemical reactions?
- Is the envisaged Green Nanotribology only pseudo-green, and in reality the negative impact on the environment/biology is only translated to other layers?

The usage of new technologies, materials and devices might increase advantages, but generates new problems. Exact eco-balance calculations need to be performed to prevent pseudo-green approaches. Biodiesel for example might be greener in the production than conventional products, yet still has technical concerns when used at concentrations greater than 5% [16].

### 5.3 The Relation of Green (Nano-)Tribology and "Global Challenge 13: Energy"

Issue: How can growing energy demand be met safely and efficiently?

The Millennium Projects annually publishes the State of the Future report (with few pages in print and vast information on CD) and has an extensive webpage (http://www.millennium-project.org). Concise information about this global challenge as well as the Executive Summary of the 2011 State of the Future report

can be accessed online at http://www.millennium-project.org/millennium/Global\_ Challenges/chall-13.html and at http://www.millennium-project.org/millennium/ SOF2011-English.pdf. The following quotations from the Millennium Project webpage on Global Challenge 13 give a glimpse on the points touched by the futurists:

The world energy demand is expected to increase by between 40 and 50% over the next 25 years, with the vast majority of the increase being in China and India.

G20 leaders pledged to phase out fossil fuel subsidies in the medium term.

The World Bank estimates that countries with underperforming energy systems may lose up to 1-2% of growth potential every year, while billions of gallons of petroleum are wasted in traffic jams around the world.

Massive saltwater irrigation can produce 7,600 L/ha-year of biofuels via halophyte plants and 200,000 L/ha-year via algae and cyanobacteria, instead of using less-efficient freshwater biofuel production that has catastrophic effects on food supply and prices. Exxon announced its investment of \$600 million to produce liquid transportation fuels from algae.

 $CO_2$  emissions from coal plants might be re-used to produce biofuels and perhaps carbon nanotubes. The global market value for liquid biofuel and bioenergy manufacturing is estimated at \$102.5 billion in 2009 and is projected to grow to nearly \$170.4 billion by 2014.

Innovations are accelerating: concentrator photovoltaics that dramatically reduce costs; waste heat from power plants, human bodies, and microchips to produce electricity; genomics to create hydrogen-producing photosynthesis; buildings to produce more energy than consumed; solar energy to produce hydrogen; microbial fuel cells to generate electricity; and compact fluorescent light bulbs and light-emitting diodes to significantly conserve energy, as would nanotubes that conduct electricity. Solar farms can focus sunlight atop towers with Stirling engines and other generators. Estimates for the potential of wind energy continue to increase, but so do maintenance problems. Plastic nanotech photovoltaics printed on buildings and other surfaces could cut costs and increase efficiency. The transition to a hydrogen infrastructure may be too expensive and too late to affect climate change, while plug-in hybrids, flex-fuel, electric, and compressed air vehicles could provide alternatives to petroleum-only vehicles sooner. Unused nighttime power production could supply electric and plug-in hybrid cars. National unique allelectric car programs are being implemented in Denmark and Israel, with discussions being held in 30 other countries.

According to the Millennium Project, Global Challenge 13 will have been addressed seriously when the total energy production from environmentally benign processes surpasses other sources for five years in a row and when atmospheric  $CO_2$  additions drop for at least five years.

*Opportunities: Contribution of Green Nanotribology to meeting the energy demand safely and efficiently.* 

Energy is one of two global challenges identified by the Millennium Project where optimized tribology can substantially contribute. Opportunities regarding this challenge comprise renewable fuels, the use of waste energy and more efficient energy conversion systems. Regarding Green Nanotribology, energy management, wear management and self-healing coatings are of high potential. Biofuels still have major unresolved tribological issues related to their hygroscopic properties and related absorption or adsorption of water, leading to microbiological activity, corrosion and fuel instability. These issues need to be addressed with tribology on all length scales. Furthermore, underperforming energy systems, MEMS energy harvesters and wind energy plants need to be tribologically optimized. Green Nanotribology can provide its share in all these areas.

#### 5.4 The Relation of Green (Nano-)Tribology and "Global Challenge 14: Science and Technology"

*Issue: How can scientific and technological breakthroughs be accelerated to improve the human condition?* 

The following quotations from the Millennium Project webpage on Global Challenge 14 gives a glimpse on the points touched by the futurists (http://www.millennium-project.org/millennium/Global\_Challenges/chall-14.html):

The acceleration of S and T innovations from improved instrumentation, communications among scientists, and synergies among nanotechnology, biotechnology, information technology, cognitive science, and quantum technology continues to fundamentally change the prospects for civilization.

Nanobots the size of blood cells may one day enter the body to diagnose and provide therapies and internal VR imagery.

Nanotechnology-based products have grown by 25% in the last year to over 800 items today for the release of medicine in the body, thin-film photovoltaics, super hard surfaces, and many lightweight strong objects.

Despite these achievements, the risks from acceleration and globalization of S and T remain  $\dots$  and give rise to future ethical issues...

The environmental health impacts of nanotech are in question.

... supporting basic science is necessary to improve knowledge that applied science and technology draws on to improve the human condition.

We need a global collective intelligence system to track S and T advances, forecast consequences, and document a range of views so that politicians and the public can understand the potential consequences of new S and T.

Scientific and technological breakthroughs need to be accelerated to improve the human condition. We currently have a major issue with over-information, and how to deal with it. Another issue relates to the major gaps between investors, innovators and inventors, regarding their goals and visions, dreams and approaches, reward systems and driving reasons. There is a need for new ways, concise visions and researchers who understand the big picture. There is a need for specialists who are coordinated by generalists.

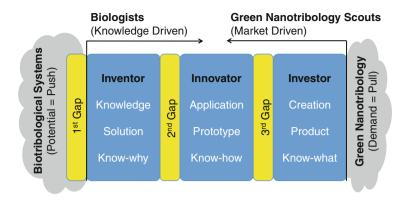


Fig. 5.4 The potential of Green Nanotribology in addressing Global Challenge 14, Science and Technology. See text

Questions that need to be addressed comprise: What good is science for if the work of scientists disappears in journals and books, and nobody applies it? What good is it if the scientists are only sustaining the publishing industry and/or serving the 'research market' and their results are hard/costly to access for the general public and the industry?

According to the Millennium Project, Global Challenge 14 will have been addressed seriously when the funding of R and D for societal needs reaches parity with funding for weapons and when an international science and technology organization is established that routinely connects world S and T knowledge for use in R and D priority setting and legislation.

*Opportunities: Contribution of Green Nanotribology to accelerate scientific and technological breakthroughs to improve the human condition.* 

Sustainable Nanotribology ensures that there are no adverse environmental health impacts of nanotech on biology and the environment. Health impacts of nanotechnology are currently dealt with extensively [4, 12, 20, 40, 41, 62, 74–76, 79]. Green Nanotribology can, e.g. help address nanobot issues such as stiction and too high adhesion, emerging 3D MEMS tribology issues [66] and increase the quality of lab-on-a-chip devices. Micro- and nanotribological research has furthermore inspired a concept for a global collective intelligence system to track S and T advances [25] which might be extended to forecast consequences and to document a range of views, which is important regarding politics and governance.

Opportunities in science and technology are furthermore improvement of the human condition, aiming at having a context of knowledge and an equilibrium between generalists and specialists. The contribution of Green Nanotribology comprises establishment of a best practice example of a pipeline from the inventor to the innovator and the investor (Fig. 5.4). Nanobiotribological systems such as hinges and interlocking devices or self-repairing adhesives in diatoms [23, 34] or switchable adhesion exemplified by the selectin/integrin system [60] or the dry adhesives of the Gecko foot [3] are just some examples of the treasure box of best

practice examples for the green nanotribologist looking for inspiration in nature. They provide the potential (push, Fig. 5.4). Between this world of solutions, of examples, of best practices, and the world of the scientists and developers, the inventors, is the first gap (Fig. 5.4). Knowledge-driven biologists head out and try to reach tribologists, offering their solutions. This happens with increasing success. Wilhelm Barthlott likes to tell the story that he went for 11 years from one company to the next, with a lotus leaf in his hands, trying to sell the purity of the sacred lotus [6] as something that is interesting for technology. He was ignored, until finally the company STO realized the potential of self-cleaning paints. Barthlott is now a well-off man, the lotus effect is well known, even in the general public, and biomimetics is a field with very positive connotations. The next gap is between the inventor and the innovator (How do the research results become prototypes? Who identifies promising designs/developments and promotes commercialization?), and the third gap is between the innovator and the investor (How do the prototypes translate into marketable products? Who 'sells' the prototypes to industry? Who does the communication between researchers and developers and industry?). From the technology side, market-driven green nanotribologists head out to screen beyond the gaps, and identify people from other fields to work with, and fulfill the demand (pull) of the market (Fig. 5.4). What we need is a pipeline from knowledge via the application to the creation, from the solution via the prototype to the product, and from the know-why via the know-how to the knowwhat.

#### 5.5 Bioinspired Optimization Levers in Green Nanotribology

Scherge and Rehl [68] identified four optimization levers in tribology: breaking-in, additives, finishing and material selection. Green Nanotribology can address all these four levers [21]: (1) The key advance of biomimetic Green Nanotribology is in the area of breaking-in. Our current technological systems and devices are sequentially produced and need 'breaking-in'. Organisms that are growing from a nucleus on the other hand need 'initial consolidation'. Contrary to the process of breaking-in, the initial consolidation in organisms is equivalent to a 'peak' that establishes function and controls quality via 'hail or fail'. Biological systems mainly have soft materials and use water-based lubricants; they have tribological properties in many cases superior to the ones of technical devices and can serve as inspiration for new tribological approaches. (2) Examples for additives in biological lubricants are proteins, e.g. in the mucus of snails (which acts as adhesive and lubricant, [46]) and in fish mucus (which, amongst other functions, reduces drag, [13, 42, 51]) as well as in synovial joints (hip, knee, shoulder, [54]). Biological lubricants are water soluble. Currently, various research projects aim at the development of water-soluble lubricants for technological applications (e.g. by the V.A. Kargin Polymer Chemistry and Technology Research Institute or by the Singapore Institute of Manufacturing Technology). Environmental compliance and improved tribological properties could go hand-in-hand. (3) Nature's materials are complex, multi-functional, hierarchical and responsive and in most instances functionality on the nanoscale is combined with performance on the macroscale. Biological materials have elaborate surface textures and finishing: the finishing of biological tribosurfaces has been the focus of investigation in major research networks, and the literature is bursting with examples of soft matter with excellent finishing. Examples comprise hierarchical surface structures down to the nanoscale in the sand skink [8], in snake skin [39], in the surface of the mammal eye [14]. Optimized surfaces might render the use of lubricants obsolete, and would be a most elegant way to approach tribology issues. (4) The optimization lever 'material selection' is of utmost importance in biological nanotribology. The correlation of structure and function and structure and material need not be forgotten in this regard. In biology, few chemical elements and few different materials are used; these materials are either slightly changed to obtain added value and to fulfill various functions (cf. collagen) and/or they are structured, in some cases even hierarchically. Diatoms [65] are excellent examples from nature for tribological optimization under limited material variety conditions [23, 32].

#### 5.6 Goals for Effective Green Nanotribology

Goals for effective Green Nanotribology are located in three main areas: Production (agents), reaction (agents; object to nanoproduct; waste agents direct effects) and nanoproduct life cycle (effects on the environment during the service period and during degradation). In the production the goal is minimum pollution, in the reaction the goal is to keep the reaction only where it needs to be and not beyond, and in the life cycle care has to be taken to ensure minimum influence on substances and improved degradation characteristics (e.g. via a decay booster).

#### 5.7 Sustainable Nanotribology

The distinction between 'green' and 'sustainable' can best be explained with the example of wood. Wood is green, but if it comes from the rainforest and not from plantations it is not sustainable. Not everything that is green is sustainable, and not everything that is sustainable is green.

In this section we develop a concept of Sustainable Nanotribology inspired by 'Life's Principles' (Table 5.1) as introduced by the U.S. American 'Biomimicry Guild'. The Biomimicry Guild has been combining sustainability and biomimetics from their very beginnings at the end of the 1990s, stating that these two have to be inseparably connected. Other researchers state that biomimicry is a design method, and as such is independent from a value such as sustainability [29].

Table 5.1 Life's principles as established by the Biomimicry Guild (http://www.biomimicryguild .com/) can provide a guide towards rendering nanotribology green Life's principles-design lessons from nature 1. Earth's operating conditions: 1.1. Water-based 1.2. Subject to limits and boundaries 1.3. In a state of dynamic non-equilibrium 2. Life creates conditions conducive to life 2.1. Optimizes rather than maximizes 2.1.1. Multi-functional design 2.1.2. Fits form to function 2.1.3. Recycles all materials 2.2. Leverages interdependence 2.2.1. Fosters cooperative relationships 2.2.2. Self-organizing 2.3. Benign manufacturing 2.3.1. Life-friendly materials 2.3.2. Water-based chemistry 2.3.3. Self-assembly 3. Life adapts and evolves 3.1. Locally attuned and responsive 3.1.1. Resourceful and opportunistic 3.1.1.1. Shape rather than material 3.1.1.2. Simple, common building blocks 3.1.1.3. Free energy 3.1.2. Feedback loops 3.1.2.1. Antennae, signal, response 3.1.2.2. Learns and imitates 3.2. Integrates cyclic processes 3.2.1. Feedback loops 3.2.2. Cross-pollination and mutation 3.3. Resilient 3.3.1. Diverse 3.3.2. Decentralized and distributed 3.3.3. Redundant

The Biomimicry Guild webpage (http://www.biomimicryguild.com) gives six categories for sustainable biomimetics, each with various subcategories. In the following, we correlate this list with nanotribology, identify applications in green nanotribology and give tribological examples where these principles are already incorporated (research, prototype or device stage).

1. Evolve to survive

*Principle*: Sustainability can be ensured when information to ensure enduring performance is continually incorporated and embedded.

Application in Green Nanotribology: Keeping nanotribology state-of-the art. Continuous implementation of the most recent research and development results ensures continuous optimization of nanotribological materials, structures and processes.

There are three major ways to implement this principle: (1) When strategies that work are replicated, when successful approaches are repeated. Implications for Green Nanotribology would be biomimetic approaches, learning from nature, looking at natural biotribological model systems (best practices) and learn from them [22, 27, 30, 31]. (2) When the unexpected is integrated. In biology, the incorporation of mistakes in ways that can lead to new forms and functions turned out to be highly successful. Regarding Green Nanotribology, this way could be implemented by policies that allow for tribological research along unconventional paths, by responsible and environmentally concerned researchers. (3) Exchange and alteration of information (reshuffling of information). In biology this implementation has highly successful examples in bacteria (e.g. gene swapping, [61]). Concerning Green Nanotribology the implications would be biomimetics, learning from nature and tribology–related research and development directed by deep understanding of the underlying principles.

#### 2. Resource efficiency regarding material and energy

*Principle*: Skillfully and conservatively take advantage of local resources and opportunities.

Application in Green Nanotribology: Keeping the tribosystem closed, reusing and recycling of substances and of waste energy.

There are four major ways to implement this principle: (1) Multi-functional design ensures the meeting of multiple needs with one solution. Comparable to the pluripotency of stem cells, for example surface textures or formulations of additives or tribological processes can be designed in a way that is sustainable. If now the textures, formulations and processes are pluripotent, and can easily be adjusted for the respective tribosystem, the advantage would be that there are already established green routes of production, usage and disposal, and no new research to make the new approaches green would have to be performed. In nature, we have very often just slight variations in the same material, structure or function, to accommodate totally different needs. One example is collagen that occurs in bones, skin, tendons and the cornea [67]. (2) The usage of low energy processes ensures minimum energy consumption. This can be realized, e.g. by temperature, pressure or time reduction. One fabulous example from nature is biomineralization. More than 60 different minerals are produced by organisms, at ambient conditions-ceramics in our teeth, magnets in bacteria or silica in diatoms are just some examples [9, 70]. (3) Recycling of all materials keeps materials in a closed *loop.* Food chains in biology are exquisite examples for closed-loop materials usage. Concerning Green Nanotribology, closed tribosystems, reuse of energy and material as well as recycling are of relevance. (4) The selection for shape or pattern based on need ensures the fit of form to function. In biology, structurefunction relationships are omnipresent [71, 72, 77]. Especially in natural microand nanotribological systems, e.g. hinges and interlocking devices in diatoms, this relationship is obvious, and can serve as inspiration for new and emerging manmade micro- and nanotribological systems [23, 32, 33].

3. Adaptation to changing conditions

Principle: Appropriately respond to dynamic contexts.

Application in Green Nanotribology: Multifunctional responsive nanosurfaces, nanoagents and nanoprocesses that change dependent on the environment and that are used in amounts as minimal as necessary.

There are three major ways to implement this principle: (1) The maintenance of integrity through self-renewal ensures persistency by constantly adding energy and matter to the system. This energy and matter is subsequently used to heal/ repair and improve the system. Passive and active tribological systems such as self-repairing adhesives or anti-corrosion layers are the respective examples from tribology [1, 35, 47, 81]. (2) Resilience through variation, redundancy and decentralization ensures the maintenance of function following disturbance. (Resilience—as defined by http://www.wordnet.princeton.edu—denotes the physical property of a material that can return to its original shape or position after deformation that does not exceed its elastic limit). In biology this is achieved by the incorporation of a variety of duplicate forms, processes or systems that are not exclusively located together. In the concept development of Sustainable Nanotribology, implementation of this feature might prove complicated, and some additional brainstorming might be necessary to identify tribologically relevant biological best practices and the related translation to engineering. (3) The incorporation of diversity (inclusion of multiple forms, processes or systems) to meet a functional need has proven highly successful in biology. Examples can be found on all scales, from single biomolecules (size some nanometers) to tissues and limbs (size some centimeters) to whole organisms and ecosystems. Nanodiversity as a concept in nanotribology was just recently introduced as one of the major goals for effective Green Nanotribology [21] and should be developed further towards sustainability.

4. Integration of development with growth

*Principle:* Invest optimally in strategies that promote both development and growth.

Application in Green Nanotribology: New research and development in sustainable nanotribology should not just be concerned with growth and revenue even when profits are high, a balance has to be sought between development and growth—new research results have to be implemented, even if it is not beneficial for the economy in the short run—because in the long run only sustainable approaches ensure our survival [17].

There are three major ways to implement this principle: (1) *The combination of modular and nested components progressively fits multiple units within each other, from simple to complex.* In biology, hierarchy and multifunctionality can be seen in many organisms ([49, 82, 19]). In tribology, and especially in nanotribology, we

have just started to develop such elaborate approaches, e.g. nanotribological multiscale friction mechanisms and hierarchical surfaces [55]. (2) *Building from the bottom up allows the use of code, work with molecular building blocks and inclusion of functionalities*. Organisms are all built bottom–up, our current technology, however, is still in most cases using top–down techniques [11]. The development and successful application of nanotribological bottom–up approaches would be of highest interest, since one of the important levers of optimization lies in surface finishing [21]. (3) *Self-organization, the creation of globally coherent patterns from just local interactions, with no central control unit*. Realizations of this implementation can be seen on all length scales in biology, from single molecules to social behavior. In Green Nanotribology it would be beneficial if the tribosystem would locally react according to varying demands, being only as good as necessary, and not as good as possible.

5. Responsiveness and being locally attuned

Principle: Fit into and integrate with the surrounding environment.

Application in Green Nanotribology: Sometimes we overdo it with our current technology. Sometimes our systems are too good, too expensive, too anything. Responsive Green Nanotribological systems would be just as good as necessary, with additional benefits of energy saving and even greater environmental soundness.

There are four major ways to implement this principle: (1) Usage of readily available materials and energy. Implementation of this principle ensures building with abundant, accessible materials, while harnessing freely available energy [59, 63]. A possible realization of this would be flexible nanotribology that uses only readily available materials and energy. (2) The cultivation of cooperative relationships finds value through win-win interactions. This aspect is omnipresent in biology, and lacks in current technology. Again, this might be a point where brainstorming could yield some interesting new approaches. (3) The leverage of cyclic processes takes advantage of phenomena that repeat themselves. Also this aspect is omnipresent in biology, and lacks in current technology. Brainstorming for new approaches is necessary. (4) The use of feedback loops engages in cyclic information flows to modify a reaction appropriately. Reinforcement via feedback loops is important and is applied in biology and in technology [15, 37, 73]. Regarding nanoprocesses, we are just beginning to apply cyclic information flows [43, 52, 53].

#### 6. Usage of life-friendly chemistry

*Principle:* Use chemistry that supports life processes.

Application in Green Nanotribology: Green chemistry is a prerequisite for Green Nanotribology [21, 56, 57].

There are three major ways to implement this principle: (1) *Building selectively* with a small subset of elements (assembly of relatively few elements in elegant ways). This principle is strongly implemented in biology. In biological materials, just a couple of elements are used in major amounts, and even just a couple of

| Green Nanotribology<br>major goals                           |   | Importance | Nature's solutions  |
|--|---|------------|---|
| Optimized system<br>energy balance                           | Minimizing<br>destructive<br>energy                       | Medium     | Water-based lubricants;<br>Predetermined breaking points;<br>Responsive marerials; Structure<br>rather than material  |
|  | Shield tribosystem<br>against<br>damaging<br>consequences | High       | Integration intstead of additive<br>construction; Optimization of the<br>whole instead of maximization of a<br>single component future; Multi-<br>functionality instead of mono-<br>functionality; Energy efficiency;<br>Development via trial-and-error<br>processes |
|  | Reuse energy and<br>neutralize waste<br>energy            | Low        | Organisms   |
| Protection of the<br>environment<br>from process<br>residues | Unused agents   | Low        | Reuse in the ecosystem  |
|  | Pollutants  | Medium     | Biodegradability; Confined spaces for chemical processes  |
|  | Process reliability<br>and worst case<br>scenario dangers | High       | Highly developed over time<br>(evolution)   |
| Environmental cost<br>of the process<br>itself               | Effort to produce agents                                  | High       | Optimized (on system level)   |
|  | Purer inputs with<br>more waste in<br>the preparation     | Medium     | Water-based chemistry; Cell<br>organelles serve as nano factories;<br>Shielding of process via<br>membranes   |
|  | Different economy<br>of scale                             | Low        | Major evolutionary transitions;<br>Mammals versus cold-blooded<br>animals   |
| Preservation of nanodiversity                                |   | Unknown    | Additives in ultra-low concentration<br>ensure nanodiversity; Reuse of the<br>same base material with slight<br>modifications for various<br>applications   |

 Table 5.2
 Major goals for effective Green Nanotribology and how it can benefit from biology [21]

chemical compounds. Especially in small biological entities (some molecules, nanotextured surfaces, nanostructures, etc.) the structure rather than the material determines the function [18, 44, 64]. This goes as far as properties of biological entities that rely on structure alone. One impressive example in this regard are structural colors, where the coloration does not come from pigments but from

minuscule structures with sizes on the order of the wavelength of visible light, generating colors by physical mechanisms such as diffraction, scattering and interference (see e.g. [10, 45, 50, 84]). One impressive example from biology for building with a small subset of elements are the diatoms, unicellular algae with a skeleton made from silica (see Fig. 5.3, [65]). The silica is structured with various functional levels of hierarchy, it is micromechanically optimized [38], has optical properties that are of high interest for nanotechnology [84] and is produced in ambient conditions which makes it interesting for nanoengineers attempting to build structures with intrinsic functions at ambient conditions and with lifefriendly chemistry. (2) Breaking down of products into benign constituents using chemistry in which decomposition results in no harmful by-products. Nature does it this way, and we with our current technology are still far away from doing it this way-although regarding going green it would be very beneficial. In green nanotribology, we could start another attempt to develop entities that decompose into harmless end products [21]. (3) Water is the generally used solvent in the chemistry of life. Such water-based approaches are slowly starting to enter our current technology. In their 2004 article in Nature on the nonlinear nature of friction, Israelachvili and co-workers stress that current oil-based lubricants are by far outclassed by the water-based lubricants used in nature [80]. The hip joint with its amazingly low friction coefficient is one of the examples from nature on highly efficient tribosystems lubricated with water-based chemistry [54].

The goals of Green Nanotribology are to provide technical support to the preservation of resources and energy and to propel the society forward towards sustainability.

The goals of Green Nanotribology and how it can benefit from biology can be grouped into four categories (Table 5.2). The best practices from nature listed in Table 5.2 are highly diverse and show a multitude of different approaches that can be learnt from.

#### 5.8 Conclusions and Outlook

Green Nanotribology and Sustainable Nanotribology have high potential in science and technology. Tribology together with the other fields of engineering will increasingly aim at providing sustainable solutions. We need to establish ethical codes of conduct for using novel technologies, to make the transition smooth and well rounded. Successful tribologists are inherently transdisciplinary thinkers this is needed in our increasingly complex world. Tribologists will successfully contribute to address major global challenges.

The Sustainable Nanotribology concept developed in this book chapter is inspired by life's principles as introduced by the Biomimicry Guild. Open points regarding Sustainable Nanotribology touch upon adaptation to changing conditions and responsiveness and being locally attuned: Resilience through variation, redundancy and decentralization that ensure the maintenance of function following disturbance as well as the cultivation of cooperative relationships that finds value through win–win interactions as well as the leverage of cyclic processes that takes advantage of phenomena that repeat themselves need to be implemented in the concept. Including the sustainability approach as introduced by Albert Bartlett [7] can help refine the concept further, yielding Sustainable Nanotribology for society.

**Acknowledgments** The National University of Malaysia funded part of this work with its leading-edge research project scheme 'Arus Perdana'. Profs. F. Aumayr, H. Störi and G. Badurek from the Vienna University of Technology are acknowledged for enabling ICG three years of research in the inspiring environment in Malaysia.

#### References

- D.V. Andreeva, D. Fix, H. Moehwald, D.G. Shchukin, Self-healing anticorrosion coatings based on pH-sensitive polyelectrolyte/inhibitor sandwichlike nanostructures. Adv. Mater. 20(14), 2789–2794 (2008)
- Anonymous, Summary: world tribology congress 2009 (WTC IV) (2010), International Tribology Council Information, No. 191, https://www.stle.org/UserFiles/File/Tribology%20 Conference/TR2009/ITC191-News%20\_Jan%202010\_%20WTC%20Report.pdf Accessed 4 October 2011
- 3. K. Autumn, Y.A. Liang, S.T. Hsieh, W. Zesch, W.P. Chan, T.W. Kenny, R. Fearing, R.J. Full, Adhesive force of a single gecko foot-hair. Nature **405**(6787), 681–685 (2000)
- D.M. Balshaw, M. Philbert, W.A. Suk, Research strategies for safety evaluation of nanomaterials, Part III: nanoscale technologies for assessing risk and improving public health. Toxicol. Sci. 88(2), 298–306 (2005)
- 5. Y. Bar-Cohen, Biomimetics: Biologically Inspired Technologies (CRC Press, Boca Raton, 2005)
- W. Barthlott, C. Neinhuis, The purity of sacred lotus or escape from contamination in biological surfaces. Planta 202, 1–8 (1997)
- A. Bartlett, Environmental sustainability (1997), Talk given at the American Association of Physics Teachers Meeting, Denver, Colorado, 16 August 1997, http://www.AlBartlett.org/ articles/art1997aug16.html last accessed 6 October 2011
- W. Baumgartner, F. Saxe, A. Weth, D. Hajas, D. Sigumonrong, J. Emmerlich, M. Singheiser, W. Böhme, J.M. Schneider, The sandfish's skin: morphology, chemistry and reconstruction. J. Bionic. Eng. 4(1), 1–9 (2007)
- 9. P. Behrens, E. Baeuerlein, Handbook of Biomineralization: Biomimetic and Bioinspired Chemistry (Wiley–VCH, Weinheim, 2009)
- 10. S. Berthier, Iridescences: The Physical Colors of Insects (Springer, New York, 2006)
- 11. B. Bhushan (ed.), *Springer Handbook of Nanotechnology*, 3rd edn. (Springer, Heidelberg, 2010)
- P. Borm, F.C. Klaessig, T.D. Landry, B. Moudgil, J. Pauluhn, K. Thomas, R. Trottier, S. Wood, Research strategies for safety evaluation of nanomaterials, Part V: role of dissolution in biological fate and effects of nanoscale particles. Toxicol. Sci. 90(1), 23–32 (2006)
- T.L. Daniel, Fish mucus: in situ measurements of polymer drag reduction. Biol. Bull. 160, 376–382 (1981)
- 14. J.P. Davim (ed.), in *Biomaterials and Medical Tribology: Research and Development*. Woodhead Publishing Reviews: Mechanical Engineering Series No. 4 (2011)
- A.P. del Pobil, J. Mira, A. Moonis (eds.), Methodology and tools in knowledge-based systems. 11th International Conference on Industrial and Engineering Applications of Artificial Intelligence and Expert Systems. Notes in Artificial Intelligence, vol. 1, (Springer, Berlin, 1998)

- 16. A. Demirbas, *Biodiesel: A Realistic Fuel Alternative for Diesel Engines* (Springer-Verlag, London, 2008)
- 17. J. Diamond, Collapse: How Societies Choose to Fail or Succeed (Viking Books, NY, 2005)
- H. Fan, Y. Lu, A. Stump, S.T. Reed, T. Baer, R. Schunk, V. Perez-Luna, G.P. López, C.J. Brinker, Rapid prototyping of patterned functional nanostructures. Nature 405, 56–60 (2000)
- 19. P. Fratzl, R. Weinkamer, Nature's hierarchical materials. Prog. Mater. Sci. 52, 1263–1334 (2007)
- A. Gazsó, The Austrian experience-project nanotrust (2008), OECD Database, http:// www.oecd.org/dataoecd/35/58/42326290.pdf Accessed 14 Aug 2010
- 21. I.C. Gebeshuber, Green nanotribology. Proc. IMechE Part C: J. Mech. Eng. Sci., Special Issue, Guest Editors: Ille C. Gebeshuber, Manish Roy, (to appear in February 2012)
- 22. I.C. Gebeshuber, Biotribology inspires new technologies. Nano Today 2(5), 30-37 (2007)
- I.C. Gebeshuber, R.M. Crawford, Micromechanics in biogenic hydrated silica: hinges and interlocking devices in diatoms. Proc. IMechE Part J: J. Eng. Tribol. 220(8), 787–796 (2006)
- I.C. Gebeshuber, M. Drack, An attempt to reveal synergies between biology and engineering mechanics. Proc. IMechE Part C: J. Mech. Eng. Sci. 222(7), 1281–1287 (2008)
- I.C. Gebeshuber, B.Y. Majlis, New ways of scientific publishing and accessing human knowledge inspired by transdisciplinary approaches. Tribol.–Surf. Mater. Interfaces 4(3), 143–151 (2010)
- I.C. Gebeshuber, B.Y. Majlis, 3D corporate tourism: a concept for innovation in nanomaterials engineering. Int. J. Mat. Eng. Innov. 2(1), 38–48 (2011)
- I.C. Gebeshuber, M. Drack, M. Scherge, Tribology in biology. Tribol.–Surf. Mater. Interfaces 2(4), 200–212 (2008)
- I.C. Gebeshuber, M. Drack, F. Aumayr, H.P. Winter, F. Franek, Scanning Probe Microscopy: From Living Cells to the Subatomic Range, in *Biosystems Investigated by Scanning Probe Microscopy. Fuchs*, 1st edn., ed. by H. Fuch, B. Bhushan (Springer, New York, 2010), p. 834
- I.C. Gebeshuber, P. Gruber, M. Drack, A gaze into the crystal ball-biomimetics in the year 2059. Proc. IMechE Part C: J. Mech. Eng. Sci. 223(12), 2899–2918 (2009)
- I.C. Gebeshuber, B.Y. Majlis, H. Stachelberger, Tribology in biology: biomimetic studies across dimensions and across fields. Int. J. Mech. Mat. Eng. 4(3), 321–327 (2009)
- 31. I.C. Gebeshuber, B.Y. Majlis, H. Stachelberger, Biomimetics in tribology, in *Biomimetics–Materials, Structures and Processes. Examples, Ideas and Case Studies*, ed. by P. Gruber, D. Bruckner, C. Hellmich, H.-B. Schmiedmayer, H. Stachelberger, I.C. Gebeshuber. Series: Biological and Medical Physics, Biomedical Engineering, Series Editor Claus Ascheron (Springer, Berlin), 25–50 (in press)
- I.C. Gebeshuber, H. Stachelberger, M. Drack, Diatom bionanotribology-biological surfaces in relative motion: their design, friction, adhesion, lubrication and wear. J. Nanosci. Nanotechnol. 5(1), 79–87 (2005)
- I.C. Gebeshuber, H. Stachelberger, B.A. Ganji, D.C. Fu, J. Yunas, B.Y. Majlis, Exploring the innovational potential of biomimetics for novel 3D MEMS. Adv. Mat. Res. 74, 265–268 (2009)
- 34. I.C. Gebeshuber, J.B. Thompson, Y. Del Amo, H. Stachelberger, J.H. Kindt, In vivo nanoscale atomic force microscopy investigation of diatom adhesion properties. Mat. Sci. Technol. 18(7), 763–766 (2002)
- 35. S.K. Ghosh, Self-healing Materials: Fundamentals, Design Strategies, and Applications (Wiley-VCH, Weinheim, 2009)
- 36. J.C. Glenn, T.J. Gordon, E. Florescu, 2011 State of the future. (The Millennium Project, 2011)
- 37. P.O. Haikonen, *Robot Brains: Circuits and Systems for Conscious Machines* (Wiley-Interscience, Chichester, 2007)
- C.E. Hamm, R. Merkel, O. Springer, P. Jurkojc, C. Maier, K. Prechtel, V. Smetacek, Architecture and material properties of diatom shells provide effective mechanical protection. Nature 421, 841–843 (2003)

- J. Hazel, M. Stone, M.S. Grace, V.V. Tsukruk, Nanoscale design of snake skin for reptation locomotions via friction anisotropy. J. Biomech. 32(5), 477–484 (1999)
- 40. M.P. Holsapple, L.D. Lehman-McKeeman, Forum Series: research strategies for safety evaluation of nanomaterials. Toxicol. Sci. 87(2), 315 (2005)
- M.P. Holsapple, W.H. Farland, T.D. Landry, N.A. Monteiro-Riviere, J.M. Carter, N.J. Walker, K.V. Thomas, Research strategies for safety evaluation of nanomaterials, Part II: Toxicological and safety evaluation of nanomaterials, current challenges and data needs. Toxicol. Sci. 88(1), 12–17 (2005)
- 42. S. Jakowska, Mucus secretion in fish-a note. Ann. N. Y. Acad. Sci. 160, 458-462 (1963)
- 43. R.A.L. Jones, Challenges in soft nanotechnology. Faraday Discuss. 2009(143), 9-14 (2009)
- 44. A. Kessel, N. Ben-Tal, *Introduction to Proteins: Structure, Function, and Motion*. Chapman and Hall/CRC Mathematical and Computational Biology (CRC Press, Boca Raton, 2010)
- 45. S. Kinoshita, *Structural Colors in the Realm of Nature* (World Scientific Publishing Company, Singapore, 2008)
- 46. A. Kobayashi, I. Yamamoto, T. Aoyama, in *Tribology of a Snail (terrestrial gastropod)*. Proceedings 29th Leeds-Lyon Symposium on Tribology, Tribology Series, vol. 41 (Elsevier, Amsterdam, 2004), pp. 429–436
- A. Kumar, L.D. Stephenson, J.N. Murray, Self-healing coatings for steel. Progr. Org. Coat. 55(3), 244–253 (2006)
- 48. C.S.S.R. Kumar (ed.), *Biomimetic and Bioinspired Nanomaterials*, Series Nanomaterials for Life Sciences (Wiley-VCH, Weinheim, 2010)
- 49. R. Lakes, Materials with structural hierarchy. Nature 361, 511-515 (1993)
- D. Lee, Nature's Palette: The Science of Plant Color (University of Chicago Press, Chicago, 2007)
- S.C. Ling, T.Y.J. Ling, Anomalous drag-reducing phenomenon at a water/fish-mucus or polymer interface. J. Fluid Mech. 65(3), 499–512 (1974)
- 52. Y. Liu, E. Kim, R. Ghodssi, G.W. Rubloff, J.N. Culver, W.E. Bentley, G.F. Payne, Biofabrication to build the biology-device interface. Biofabrication 2, 022002 (2010)
- 53. M.O. Macqueen, J. Mueller, C.F. Dee, I.C. Gebeshuber, GEMS: a MEMS-based way for the innervation of materials. Adv Mater Res **254**(8), 34–37 (2011)
- 54. J.M. Mansour, Biomechanics of Cartilage, in *Kinesiology: The Mechanics and Pathomechanics of Human Movement*, ed. by C.A. Oatis (Lippincott Williams and Wilkins, Philadelphia, 2003)
- 55. M. Nosonovsky, B. Bhushan, Multiscale friction mechanisms and hierarchical surfaces in nano- and bio-tribology. Mat. Sci. Eng. R **58**(3–5), 162–193 (2007)
- M. Nosonovsky, B. Bhushan, Green tribology: principles, research areas and challenges. Phil. Trans. R. Soc. A 368(1929), 4677–4694 (2010)
- 57. M. Nosonovsky, B. Bhushan, Theme issue green tribology. Phil. Trans. Roy. Soc. A **368**(1929), 4675–4890 (2010)
- 58. M. Nosonovsky, B. Bhushan, Green Tribology: Biomimetics Energy Conservation and Sustainability (Springer, Berlin, 2011). this volume
- T. Okada, M. Kaneko (eds.), *Molecular Catalysts for Energy Conversion*, Springer Series in Materials Science (Springer, Berlin Heidelberg, 2010)
- 60. C.E. Orsello, D.A. Lauffenburger, D.A. Hammer, Molecular properties in cell adhesion: a physical and engineering perspective. Trends Biotechnol. **19**, 310–316 (2001)
- 61. E. Pennisi, Microbes, immunity, and disease: is it time to uproot the tree of life? Science **284**(5418), 1305–1307 (1999)
- 62. K.W. Powers, S.C. Brown, V.B. Krishna, S.C. Wasdo, B.M. Moudgil, S.M. Roberts, Research strategies for safety evaluation of nanomaterials. Part VI. Characterization of nanoscale particles for toxicological evaluation. Toxicol. Sci. 90(2), 296–303 (2006)
- 63. S. Priya, D.J. Inman (eds.), Energy Harvesting Technologies (Springer, New York, 2010)
- 64. L. Richert, F. Vetrone, J.-H. Yi, S.F. Zalzal, J.D. Wuest, F. Rosei, A. Nanci, Surface nanopatterning to control cell growth. Adv. Mater. 15, 1–5 (2008)

- 65. F.E. Round, R.M. Crawford, D.G. Mann, *The Diatoms: Biology and Morphology of the Genera* (Cambridge University Press, Cambridge, 1990)
- 66. Z. Rymuza, *Tribology of Miniature Systems Tribology Series* (Elsevier Science Ltd, Amsterdam, 1989), p. 576. ISBN 978-0444874016
- 67. C. Sanchez, H. Arribart, M.M. Giraud-Guille, Biomimetism and bioinspiration as tools for the design of innovative materials and systems. Nature Mater. 4, 277–288 (2005)
- M. Scherge, A. Rehl, Hebel der tribologischen Optimierung, presentation given at the opening of the MikroTribologie Centrum μTC, Karlsruhe,Germany, May 2010
- 69. O.H. Schmitt, Biomimetics in solving engineering problems (1982), Talk given on April 26, 1982. http://160.94.102.47/OttoPagesFinalForm/BiomimeticsProblem%20Solving.htm Accessed 4 October 2011
- A. Sigel, H. Sigel, R.K.O. Sigel (eds.), *Biomineralization: From Nature to Application (Metal Ions in Life Sciences)*, vol. 2 (Wiley, Chichester, 2008)
- 71. C. Starr, R. Taggart, *Animal Structure and Function*, vol. 5, Biology the Unity and Diversity of Life (Brooks Cole, Stamfordt, 2008)
- 72. C. Starr, R. Taggart, *Plant Structure and Function*, vol. 4, Biology: The Unity and Diversity of Life (Brooks Cole, Stamford, 2008)
- 73. R. Thomas, R. D'Ari, Biological Feedback (CRC Press, Boca Raton, 1990)
- 74. K. Thomas, P. Sayre, Research strategies for safety evaluation of nanomaterials, Part I: Evaluating the human health implications of exposure to nanoscale materials. Toxicol. Sci. 87(2), 316–321 (2005)
- 75. K. Thomas, P. Aguar, H. Kawasaki, J. Morris, J. Nakanishi, N. Savage, Research strategies for safety evaluation of nanomaterials, Part VIII: International efforts to develop risk-based safety evaluations for nanomaterials. Toxicol. Sci. 92(1), 23–32 (2006)
- 76. T. Thomas, K. Thomas, N. Sadrieh, N. Savage, P. Adair, R. Bronaugh, Research strategies for safety evaluation of nanomaterials, Part VII: Evaluating consumer exposure to nanoscale materials. Toxicol. Sci. 91(1), 14–19 (2006)
- 77. D'.A.W. Thompson, On growth and Form (Cambridge University Press, Cambridge, 1917)
- M.A. Tiffany, R. Gordon, I.C. Gebeshuber, *Hyalodiscopsis plana*, a sublittoral centric marine diatom, and its potential for nanotechnology as a natural zipper-like nanoclasp. Pol. Bot. J. 55(1), 27–41 (2010)
- 79. J.S. Tsuji, A.D. Maynard, P.C. Howard, J.T. James, C.-W. Lam, D.B. Warheit, A.B. Santamaria, Research strategies for safety evaluation of nanomaterials, Part IV: Risk assessment of nanoparticles. Toxicol. Sci. 89(1), 42–50 (2006)
- M. Urbakh, J. Klafter, D. Gourdon, J. Israelachvili, The nonlinear nature of friction. Nature 430, 525–528 (2004)
- S. van der Zwaag (ed.), Self Healing Materials: An Alternative Approach to 20 Centuries of Materials Science, Springer Series in Materials Science (Springer, Dortrecht, 2007)
- J.F.V. Vincent, Deconstructing the design of a biological material. J. Theor. Biol. 236, 73–78 (2005)
- J.F.V. Vincent, O.A. Bogatyreva, N.R. Bogatyrev, A. Bowyer, A. Pahl, Biomimetics—its practice and theory. J. R. Soc. 3(9), 471–482 (2006)
- 84. P. Vukusic, J.R. Sambles, Photonic structures in biology. Nature 424, 852-855 (2003)

#### **Editor's Biography**

Dr. Bharat Bhushan received an M.S. in Mechanical Engineering from the Massachusetts Institute of Technology in 1971, an M.S. in Mechanics and a Ph.D. in Mechanical Engineering from the University of Colorado at Boulder in 1973 and 1976, respectively, an MBA from Rensselaer Polytechnic Institute at Troy, NY in 1980, Doctor Technicae from the University of Trondheim at Trondheim, Norway in 1990, a Doctor of Technical Sciences from the Warsaw University of Technology at Warsaw, Poland in



1996, and Doctor Honouris Causa from the National Academy of Sciences at Gomel, Belarus in 2000. He is a registered professional engineer. He is presently an Ohio Eminent Scholar and The Howard D. Winbigler Professor in the College of Engineering, and the Director of the Nanoprobe Laboratory for Bio- & Nanotechnology and Biomimetics (NLB<sup>2</sup>) at the Ohio State University, Columbus, Ohio. His research interests include fundamental studies with a focus on scanning probe techniques in the interdisciplinary areas of bio/nanotribology, bio/ nanomechanics and bio/nanomaterials characterization, and applications to bio/ nanotechnology and biomimetics. He is an internationally recognized expert on bio/nanotribology and bio/nanomechanics using scanning probe microscopy, and is one of the most prolific authors. He is considered by some as a pioneer of the tribology and mechanics of magnetic storage devices. He has authored 7 scientific books, more than 90 handbook chapters, more than 700 scientific papers (h-index—52+; ISI Highly Cited in Materials Science, since 2007), and more than 60 technical reports, edited more than 50 books, and holds 17 US and foreign

Editor's Biography

patents. He is co-editor of Springer NanoScience and Technology Series and co-editor of Microsystem Technologies. He has given more than 400 invited presentations on six continents and more than 160 keynote/plenary addresses at major international conferences.

Dr. Bhushan is an accomplished organizer. He organized the first symposium on Tribology and Mechanics of Magnetic Storage Systems in 1984 and the first international symposium on Advances in Information Storage Systems in 1990. both of which are now held annually. He is the founder of an ASME Information Storage and Processing Systems Division founded in 1993 and served as the founding chair during 1993–1998. His biography has been listed in over two dozen Who's Who books including Who's Who in the World and has received more than two dozen awards for his contributions to science and technology from professional societies, industry, and US government agencies. He is also the recipient of various international fellowships including the Alexander von Humboldt Research Prize for Senior Scientists, Max Planck Foundation Research Award for Outstanding Foreign Scientists, and the Fulbright Senior Scholar Award. He is a foreign member of the International Academy of Engineering (Russia), Byelorussian Academy of Engineering and Technology and the Academy of Triboengineering of Ukraine, an honorary member of the Society of Tribologists of Belarus, a fellow of ASME, IEEE, STLE, and the New York Academy of Sciences, and a member of ASEE, Sigma Xi, and Tau Beta Pi.

Dr. Bhushan has previously worked for the R&D Division of Mechanical Technology Inc., Latham, NY; the Technology Services Division of SKF Industries Inc., King of Prussia, PA; the General Products Division Laboratory of IBM Corporation, Tucson, AZ; and the Almaden Research Center of IBM Corporation, San Jose, CA. He has held visiting professor appointments at University of California at Berkeley, University of Cambridge, UK, Technical University Vienna, Austria, University of Paris, Orsay, ETH Zurich, and EPFL Lausanne.

Michael Nosonovsky is an Assistant Professor at University of Wisconsin– Milwaukee. He got his M.Sc. from St. Petersburg Polytechnic University (Russia) and Ph.D. from Northeastern University (Boston). After that he worked at Ohio State University and National Institute of Standards and Technology. His interests include biomimetic surfaces, capillary effects, nanotribology, and friction-induced self-organization. Among his research findings are:

• Multiscale roughness can stabilize a composite superhydro/oleophobic interface, which is used for new omniphobic surfaces.



- Friction-induced vibrations and instabilities of various types can lead to selforganized structures (e.g., protective in situ tribofilms), and the phenomenon is investigated by non-equilibrium thermodynamics. The transient running-in process can be treated as self-organization (since surfaces adjust to each other) in accordance with the minimum entropy production theorem. Multiscale thermodynamic models of self-healing materials bridged the gap between the theories of self-organization and practical efforts in synthesizing self-healing materials.
- Empirical laws of friction and wear (irreversible energy dissipation and material deterioration) are consequences of the 2nd law of thermodynamics, and thus friction is a fundamental physical phenomenon rather than a collection of various unrelated mechanisms.
- Pressure in condensed water capillary bridges between nanoasperities is deeply negative (tensile stress), possibly showing the world record of negative pressure in water (-150 MPa).

#### A

Abrasive, 447 Accumulation, 155 Active transport, 551 Acyloxylation, 311 Adams-matrins instabilities (ami), 59, 62 Additives, 114, 267 Adhesion, 174-176, 178, 203-205, 210, 211, 213 Adhesion force, 203 Adhesion hysteresis, 27, 29 Adhesive tapes, 11 Adhesive wear, 460 Adhesive-driven, 55 Aerospace, 456 Afm, 57 Air gaps, 160 Algae, 574 Al-si-graphite, 451 Alumina, 168 Aluminium smelter, 596 Aluminium, 601 Aluminum alloy, 155 Aluminum fiber, 439 Aluminum-graphite, 450 Amontons-coulomb, 73 Amorphous, 153 Amorphous polymers, 206, 208 Animal-fat, 17 Anodic aluminum oxide (AAO), 188, 206 Antifouling, 149, 551 Antifriction materials, 440 Antifriction, 339, 448 Anti-icing, 12 Antimony doped tin oxide (ATO), 194

Anti-wear, 306 Aramid fibers, 431 Arithmetic average, 169 Asbestos, 330, 431 Aspect ratio, 165, 188, 201 Aspect ratios, 188, 190, 192 Atomic force microscopy (AFM), 176, 213 Attractive force, 176, 177 Auger electrons, 212 Automobile, 456 Automotive, 274, 430 Avalanche dynamics, 61 Avalanche-like, 43 Avalanches, 62 Az91d, 461

#### B

Backscattered electrons, 212 Bacteria, 117 Base oil, 266 Bearing, 612 Being locally attuned, 119 Bénard cell-like, 69, 71 Binder, 430 Biodegradability, 120, 287, 289, 322 Biodegradable, 266 Biodegradable lubricants, 291, 302, 323 Biodegradable lubrication, 8 Bio-diesel, 574 Biofilming, 535 Biofouling, 551 Biofuels, 569 Biological tribosurfaces, 115 Biology, 109

M. Nosonovsky and B. Bhushan (eds.), *Green Tribology*, Green Energy and Technology, DOI: 10.1007/978-3-642-23681-5, © Springer-Verlag Berlin Heidelberg 2012

**B** (cont.) Biomass. 570 Biomimetic, 173, 214, 244, 251 Biomimetic materials, 9 Biomimetic superhydrophobic, 194 Biomimetics, 109, 536 Biomimicry, 223-225, 262 Biomimicry guild, 105, 116 Biomineralization, 117 Biorefineries, 576 Biorefineries, 577 Biorefinery, 568, 572 Biorefining, 565, 579 Bio-waste, 337 Boric acid, 269, 339 Boric oxide, 270 Boron nitride, 462 Bottom ash. 435 Brackish, 545 Brake disk, 431 Brake lining, 434 Brake materials, 430 Brake, 330 Braking system, 430 Breaking-in, 114 Brine, 561 Buoy, 612 Buoyancy, 613

#### С

Canola oil, 278 Capillary force, 10, 175, 176, 178, 190 Carbon fiber, 330, 434 Carbon fibers, 197, 201 Carbon nanotube, 532 Carbon nanotubes, 201, 202 Cashew, 339 Cassie to Wenzel transition, 191 Cassie-Baxter model, 160, 181, 202, 203 Cassie-baxter. 553 Cassie-wenzel wetting regime transition, 155 Casting, 448 Causal knowledge, 109 Cell adhesions, 80, 81, 92, 96 Cellulose, 578 Cenosphere, 432 Characteristic X-rays, 212, 213 Characterization, 211, 213 Chemical bath deposition, 206 Chemical composition, 168 Chemical modifications, 302 Chemical potentials, 546 Chemical treatments, 331

Chemical vapor deposition (CVD), 192 Chemistry, 602 Climate change, 607 Closed tribosystems, 117 Closely packed arrays, 199 Cloud point, 320 Coal, 431 Coal-to-lquid (ctl), 567 Coating, 151 Coatings, 448 Coaxial electrospinning, 187 Coconut oil, 293 Coefficient of friction, 293, 294, 306 Coefficient, 305 Coir fiber, 342 Collagen, 117 Collapse of societies, 106 Com, 343 Complex, 115 Composite against, 461 Composite materials, 446 Composite, 151, 200, 201, 553 Composites, 202, 214 Condensation, 540 Conductivity, 244, 258 Contact angle goniometer, 211, 212 Contact angle hysteresis, 150, 186, 189, 204, 210 Contact angle, 150, 179-181, 552 Contact area, 176, 190, 223, 233, 234, 243, 248, 249, 251, 257, 261 Contact mechanics, 178 Contact pressure, 450 Contact strip, 460 Contaminants, 150 Cooperative relationships, 119 Copper base alloy, 168 Copper, 275, 601 Copper-graphite, 459 Corn oil, 298 Corrosion, 290, 321, 540 Corrosive, 166 Cotton, 197, 198, 201, 330, 335 Cottonseed oil, 298 Counterpart, 450 Crankshaft, 613, 616 Crystallization, 203, 206–208 Crevices, 157 Cross-sectional area, 152 Current densities, 459 Current density, 450 Cutting edges, 599 Cutting tool, 600

#### 626

#### D

Damping characteristic, 56 Darkling beetle, 14 Deformation-driven friction, 55 Degradation, 72-74 Degree of unsaturation, 304 De-icing, 14 Delamination, 458 Density, 448 Dermatitis, 596 Desalination, 540 Destabilization, 43, 49-52, 54, 59, 74 Deterioration, 73, 151 Development, 118 Diatoms, 113 Diffuse, 546 Dimerisation, 309, 311 Dimethylformamide (DMF), 186 Dip-coating method, 201 Dlvo theory, 176 Double bonds, 292, 303, 304, 311, 319 Double layer, 175, 176 Drinking water, 19 Drum, 431 Dry adhesion, 174 Dry sliding, 452 Dynamic characteristics, 370

#### Е

Edible vegetable oils, 293 E-factor, 7 Electrical conductivity, 459 Electrical contacts, 470 Electrical current, 460 Electrical sliding, 459 Electrodialysis, 532 Electrospinning, 182, 187, 188 Electrospinning, 182, 186 Electrostatic force, 10 Elemental analysis, 213 Energy dissipation, 73 Energy efficiency, 108 Energy harvesting, 607, 611 Energy savings, 586, 587, 594 Energy usage, 566 Energy, 105, 580 Enthalpy, 542 Entropy, 47, 547 Environment, 118, 450, 603 Environmental regulations, 565 Environmental, 579 Environmentally friendly lubricants, 302 Environmentally friendly, 271, 330, 446 Epoxidation, 303, 304 Epoxy resins, 203 Equilibrium value, 154 Erosion wear, 469, 472 Erosion, 460 Erosive wear, 166 Eskom, 580 Etchant, 151 Evaporation, 543 Experimental details, 379 Ex-situ, 68

#### F

Fatty acids, 304, 310, 312, 316 Feedback loop, 49, 66, 119 Fiber modification, 333 Fiber orientation, 333 Fibers, 165 Fillers, 430 Finishing, 114, 115 Fire points, 320 Fischer-tropsch, 566, 570, 577 Flash, 320 Fly ash, 431 Form, 117 Free fatty acid value, 319 Friction and wear, 55 Friction coefficient, 430 Friction, 174, 210, 267, 330, 446 Frictional additives/modifiers, 430 Frictional sliding, 47, 49, 61 Friedel-crafts acylation, 312 Friedel–crafts alkylation, 311 Fuel specifications, 567 Fuel, 579 Fuels, 568 Function, 117 Fzg machine, 582

#### G

Galling, 450 Gas constan, 547 Gasification, 576 Gas-to-liquid (gtl)-technology, 567 Gearbox, 492, 591 Gearboxes, 581, 585, 586, 591 Gears, 583 Gecko, 28 Gecko-effect, 174, 214 Generalists, 112 Geothermal energy, 18 Geothermal, 537 G (cont.) Gibbs. 547 Glass fiber, 330 Glass fiber, 431 Global challenges, 105 Global challenges, 121 Goniometer, 159 Grades of oil, 591 Graphite film, 449 Graphite particle size, 455 Graphite, 159, 339, 438, 447 Green biomass, 574 Green chemistry, 19 Green composites, 339 Green engineering, 19 Green liquid lubricants, 267 Green lubricants, 267 Green metal-working, 595 Green nanotribology, 105 Green tribology, 19, 173, 174, 214 Greenhouse gas, 561 Groundnut oil, 299

#### H

Hardness, 434 Helical turbine, 609 Hemispherical, 163 Heterogeneity, 149 Hierarchical structure, 201, 208 Hierarchical structures, 191, 193, 203 Hierarchical, 115 Hierarchy, 118 High-temperature, 447, 466 Hip joint, 121 Holographic lithography, 210 Homogeneous, 170 Honeycomb polyetherimide films, 552 Hot embossing, 193 Humidification-dehumidification, 545 Humidity, 240 Hybrid composite, 446 Hydroformylation, 306 Hydrogenation, 307 Hydrological water cycle, 532 Hydrophilic cotton, 201 Hydrophilic, 79, 82, 90, 92, 93, 97, 99, 179-181, 196, 201, 209, 552 Hydrophobic, 79, 82, 90, 92, 97, 99, 151, 196, 200, 201, 203, 204, 209, 552 Hydrophobic poly (ethylene terephthalate) PET, 198 Hydrostatic pressure, 547

#### I

Ice friction, 223 Ice, 13 Information, 117 Ingredients, 339 Initial consolidation, 114 Injection molding, 189 In-situ tribofilms, 68 In-situ, 62 Instability mechanism, 59 Interface film growth, 63 Interfacial energies, 155 International desalination association, 532 Introduction, 349 Iodine value, 319 Irreversible, 41, 49, 55

J

Johnson-Kendall-Roberts (JKR), 175, 178

#### K

Kinematic viscosity, 319

#### L

Laboratory trial, 586 Lamellar solids, 268 Layer-by-layer (LBL), 196 Layered, 447 Leverage of cyclic processes, 121 Liquid lubricants, 266 Liquid-like layer, 227 Liquid-likelayer, 223, 228, 230-234, 236 Lithography, 193 Local resources, 117 Lotus effect, 10, 26, 151 Lotus leaf, 194, 203, 204 Lotus leaves, 193, 201 Lotus, 114 Lotus-effect, 174, 535 Lubricant, 266, 446, 581, 594, 600, 618 Lubricants, 319, 322, 566, 580 Lubricated drilling, 601 Lubrication, 597

#### M

Maglev transportation system, 467 Magnesium-graphite, 456 Magnets, 117 Manufacturing, 274 Marine energy, 608

628

Material selection, 114 Materials, 450 Matrix, 151, 552 Mechanical mixed layer, 477 Mechanical wear, 471 Mechanicalvapor compression, 540 Mems. 13 Meniscus, 176 Metal cutting, 566 Metal matrix composites (MMC), 149, 432, 446 Metal-working, 594 Methyltrichlorosilane (MTS), 206 Micro-dosing, 595 Micromechanically optimized, 121 Micron-size, 280 Micropatterns, 191, 200 Micropillar, 192, 203 Microscale, 43, 54, 69, 71 Microstructured surface, 12, 13, 151 Micro-topography, 151 Microwave-heat-treated, 463 Millennium project, 105 Mining industry, 593 Modelling and analysis using computational fluid dynamics, 378 Molybdenum disulfide, 266, 447 Montmorillonite, 311 Morphology, 182, 186, 196, 207, 208, 211, 212 Morse, 547 Multi-effect distillation, 532 Multi-functional, 115 Multifunctionality, 118 Multi-stage flash, 532 Mustard oil, 299

#### N

Nanoagents, 108 Nanocomposite materials, 15 Nanocomposite, 187, 193 Nanocomposites, 202, 203, 213 Nanodiversity, 120 Nanofabrication, 188 Nanofibers, 188–190 Nanoimprint lithography (NIL), 193 Nanoparticle, 551 Nanopatterns, 188, 189, 192, 193 Nanopillars, 190, 191 Nanoprocesses, 108 Nanoscale, 200, 278 Nanostructures, 79–81, 83, 90, 92, 96–99 Nanosurfaces, 108 Nanotechnology, 121 Nanotopography, 81-83 Nanotribology, 15 Nanotubes, 190, 201, 202, 551 Natural composites, 338 Natural fibers, 330, 430 Natural lubrication, 8 Natural vacuum distillation, 537 Negative mold, 194, 195 Nickel mold, 194 Nickel-graphite, 473 Nile roses, 338 Non-deterioration effect, 42, 52 Non-edible oils, 293 Non-equilibrium process, 47 Non-equilibrium thermodynamics, 42 Non-solvent, 207-209 Normal force, 223, 227, 236-238, 241, 242, 244, 257 Normal load, 453 Nylon, 441

#### 0

Oil filters, 520 Oil-based lubricants, 121 Oleophobicity, 154 Oligomerisation, 309 Onsager, 72 Oxidation stability, 322 Oxidation wear, 458 Oxygen plasma etching, 199

#### P

Particle size, 458 Particles, 152 Particulate contaminants, 512 Pattern formation, 52, 63, 64 Permeability, 550 Petal effect, 27 Petrochemical, 571 Phase separation, 207, 208 Phenolic composites, 339 Phenolic matrix, 434 Phenolic resin, 332 Pin-on-disk experiment, 62 Pin-on-disk, 278 Pitch bearings, 495 Plasma treatment, 206, 209 Pollution, 115 Poly (e-caprolactone) (PCL), 187 Poly (furfuryl alcohol) (PFA), 202 **P** (cont.) Poly (L-lactic acid) (PLLA) superhydrophobic, 209 Poly (vinyl chloride) (PVC), 187, 208 Polyamid6 (PA6), 187 Polydimethylsiloxane (PDMS), 181 Polyelectrolytes, 196 Polyester, 333 Polyethylene (PE), 189, 198 Polyimide, 196 Polymer composites, 337 Polymer-matrix composites, 432 Polypropylene (PP), 189, 190, 207 Polystyrene (PS), 181, 187, 190, 199, 203, 209 Polytetrafluoroethylene (PTFE), 180 Polyurethane (PU), 200 Polyvinylidene fluoride (PVDF), 198, 206 Pour point, 293, 294, 320 Powder lubricants, 17, 268 Powder metallurgy, 448 Power consumption, 580, 588, 591 Power generation, 570 Power savings, 588 Power stations, 585 Precipitation, 206–209 Precipitator, 432 Prigogine, 42 Prigogine's, 54 Profile entropy, 55 Profilometer, 169 Protrusions, 150 Pulley, 616 Pulsed electron deposition (PED), 210 Pyrolysis, 576

#### R

Radio frequency (RF), 210 Rayleigh waves, 59 Reaction-diffusion, 43 Recycling, 117, 432 References, 390 Reinforcement particles, 553 Reinforcement volume fraction, 171 Reinforcement, 149 Relative humidity, 223, 240, 241 Renewable energy, 542, 607, 618 Renewable power generation, 483 Renewable sources of energy, 18 Repair, 118 Replication, 190, 193, 194 Repulsive force, 177 Resilience, 121 Responsive, 115

Responsiveness, 119 Results and discussion, 382 Retention, 551 Reusing, 117 Reverse osmosis, 561 Review of literature, 353 Reynolds equation, 361 Rice straw, 339 Rise husk. 339 Root-mean-square (RMS), 155 Rosa hybrid tea, 32 Rose petal effect, 29 Rose petals, 204 Roughness factor, 27 Roughness, 155, 180, 181, 186-188, 189-193, 195-198, 200, 201, 203, 204, 206-210, 214, 226, 228, 235, 243, 246, 249, 250, 251, 257, 260, 261, 282, 553 Running-in, 41, 55, 74

#### S

Saline, 532 Salinity, 532 Sand fish, 15 Sandpile model, 61 Saturated fatty acids, 292 Scalping, 598 Scanning electron microscope (SEM), 168 Science and technology, 105 Seaweeds, 574 Secondary electrons, 212, 213 Secondary structures, 42, 52, 62, 68 Seed oil palm, 337 Seizure, 448 Selectivity, 537 Self-assembly, 190, 196, 203, 204 Self-cleaning surfaces, 16 Self-cleaning, 10, 26, 42, 152, 174, 206, 207, 551 Self-healing, 42, 55, 70, 74 Self-lubric, 43 Self-lubricating, 42, 52 Self-lubrication, 43, 44, 54, 55, 70, 74, 446 Self-organization, 42-44, 52 Self-organized criticality (soc), 43 Self-repairing, 118 Self-replenishing lubrication, 17 Semipermeable, 546 Shannon entropy, 55, 57, 62 Shark-skin, 174 Silane treatment, 333 Silica nanoparticles, 193, 195-198

Silica, 117 Silicon carbide, 446 Silver-graphite, 470 Simultaneous spinning, 187 Single molecules, 119 Sisal. 331 Sliding angle, 196, 206, 207, 209 Sliding angles, 190 Sliding velocity, 450 Snails, 114 Soc. 61 Social behavior, 119 Soft materials, 114 Solar energy, 535 Sol-gel technique, 197 Solid lubricants, 266, 447 Solute, 546 Solution-casting method, 190 Solvation force, 177 Solvent, 121, 546 South africa, 578 Spectroscopic techniques, 211, 212 Spider, 9 Spin coating, 199-201 Spray-coating technique, 203 Spray, 603 Sputter deposition, 210 Stability analysis, 376 Stability criteria, 373 Stains, 599 Steady state characteristics, 362 Steel working, 602 Stick-slip, 59 Stiffness and damping coefficients, 371 Structure, 447 Structure-function relationships, 117 Submicron-sized, 283 Subsurface deformation, 466 Sugarcane, 333 Summary and conclusions, 389 Sun flower, 338 Sunflower oil, 294 Superhydrophilic, 195 Superhydrophobic, 181, 182, 186, 187, 189, 190, 192, 193, 195, 196, 198-204, 206-210, 552 Superhydrophobic cotton, 197, 198 Superhydrophobic Poly(methyl methacrylate) (PMMA), 209 Superhydrophobic rose petals, 204 Superhydrophobicity, 10, 26, 150, 174 Superoleophobic, 553 Surface chemistry, 186, 196, 202, 211

Surface energy, 174, 186, 187, 191, 192, 196, 198, 199, 206, 209 Surface roughening, 56, 57 Surface structure, 223, 225, 231, 243, 246, 248, 249 Surface texture, 466 Sustainability, 118 Sustainable nanotribology, 105 Sustainable solutions, 121 Synergetics, 42 Synthetic oil, 593 Synthetic oils, 581, 584

#### Т

Tapping mode, 214 Temperature, 214, 223, 227-231, 233, 236-238, 242, 245, 246, 254, 255-261, 450, 466, 588 Tetrahydrofuran, 187 Theory, 361 Thermal conductivity, 257-259, 223, 238, 244, 245, 251, 257, 261, 288, 446 Thermal expansion, 447 Thermal stability, 290, 321 Thermal vapor compression, 540 Thermoelastic instabilities, 62 Thin film composite, 549 Third body, 69 Tidal power turbines, 18 Tidal turbine, 609 Tilting angle, 204 Tilting plate, 153 Tokay gecko, 12 Topography, 190, 196, 199, 202, 203, 206, 209, 211, 212, 214 Transient analysis, 374 Transient loading, 490 Transmission electron microscopy (TEM), 212 Triacylglycerol, 268 Triacylgylcerols, 292 Tribofatigu, 53 Tribological properties, 294 Tribological, 293 Tribology, 561 Triglycerides, 307

#### U

Unburn carbon, 437 Unsaturated molecule, 303 UV-curable resin, 191, 193

#### v

Van der waals force, 10 Van der waals forces, 174, 176, 178, 190 Van't hoff factor, 547 Vaporization, 539 Vegetable oil-based lubricants, 303 Vegetable-oil, 17 Vegetable-oils, 266 Velocity, 223, 227, 229, 236–240, 245, 247, 248, 251, 255–257 Viscosities, 582 Viscosity index, 319

#### W

Water contact angle, 179–181, 186, 187 Water contact angles, 199 Water contamination, 513 Water current, 609 Water lubrication, 17 Water soluble, 114 Water, 121 Water-based chemistry, 120 Water-based lubricants, 121 Wave energy collector, 607 Wave energy collectors, 611 Wave energy conversion device, 615, 618 Wave energy, 18 Wear maps, 456 Wear particles, 17 Wear preventive characteristics, 322 Wear rate, 332 Wear rates, 151 Wear resistance, 281, 441, 447 Wear, 174, 267, 430, 551 Wear-resistant, 163 Wenzel model, 157 Wenzel, 553 Wenzel's model, 180 Wettability, 151, 187, 189, 191, 196, 200-202, 204, 211, 244, 249-251 Wetting, 174, 180, 182, 186, 192, 198, 199, 202-204, 210, 211, 214, 223, 551 Wheat, 330 Why water lubrication?, 352 Wind power turbines, 18 Wind power, 5, 483 Winter sport, 223 Winter sports, 224, 235 Woven glass, 337

#### Y

Yaw system, 492 Young equation, 26 Young's equation, 154, 179